

1-888-845-9800 Fax# 1-336-245-6453 http://www.Beverage-Air.com

## **Commercial Refrigeration Equipment General Specification**

#### GF SERIES—GLASS FROSTERS

The most complete line of glass frosters available with the right size to fit your application (24", 34" and 48" sizes available). Shallow well design is "user-friendly" with access to the interior base within easy reach. Flexibility in design provides for plate storage and chilling by removing adjustable shelving.

#### CABINET CONSTRUCTION

Standard, cabinet exterior construction includes attractive, wear resistant vinyl on steel in black finish. Equipped with stainless steel top, easy glide lids and counter top with edge. Stainless exterior options available.

Standard interior construction utilizes galvanized steel with sliding stainless steel lids which are easily removable for cleaning.

Foamed-in-place CFC and HCFC-free polyurethane insulation enhances the structural strength of the cabinet and helps increase energy efficiency.

### REFRIGERATION

Refrigeration system uses R404A refrigerant, which is CFC and HCFC-free for compliance with environmental safety concerns. System includes automatic defrost of coils as standard, with a built in condensate evaporator system, which eliminates the need for floor drains or additional plumbing.

Condensate elimination is automatic and non-electric.

### **ELECTRICAL**


Units wired at factory and ready for connection to a 115/60/1 phase, 15 amp dedicated outlet. 6' long cord and plug set included.

### **ELECTRICAL CONNECTION**

Units pre-wired at factory and include 6' long cord and plug set.







## **GLASS FROSTERS GF SERIES**

MODELS: GF24 **GF34 GF48** 





**GF34L** (shown in stainless exterior finish)













Model Specified	Store#
Location	Quantity



## **Glass Frosters**

Models: GF24L, GF34L, GF48L

MODEL	GF24L	GF34L	GF48L
EXTERNAL DIMENSIONAL DATA			
Length Overall (inches) Length Overall (mm)	24" 610	34" 864	48" 1219
Depth Overall (inches) Depth Overall (mm)	26" 660	26" 660	26" 660
Height Overall— (inches) Height Overall—(mm)	33 5/8" 854	33 5/8" 854	33 5/8" 854
Number of lids	1	1	2
INTERNAL DIMENSIONAL DATA			
NET Capacity (cubic ft.) NET Capacity (Liters)	4.4 125	6.6 187	9.6 272
Internal Length Overall (inches) Internal Length Overall (mm)	19 3/4" 502	29 3/4" 756	44" 1118
Internal Depth Overall (inches) Internal Depth Overall (mm)	17 1/2" 445	17 1/2" 445	17 1/2" 445
Internal Height Overall (inches) Internal Height Overall (mm)	18 1/4" 464	18 1/4" 464	18 1/4" 464
Number of dividers	2	2	4
Number of 12 oz. mugs	76	94	164
Number of 8" plates	100	150	250
ELECTRICAL DATA			
Full Load Amperes 115/60/1	7	6.5	7.5
ENERGY CONSUMPTION (KWH)	6.54	5	6.83
REFRIGERATION DATA			
Horsepower	1/3	1/3	1/3
WEIGHT DATA			
Gross Weight (Crated lbs)	183	227	276
Gross Weight (Crated kg)	83	103	125





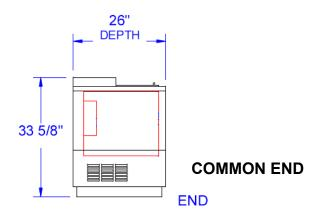








### \*Note: Not all markings may apply to all model variations.

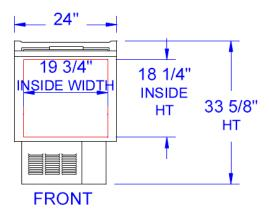


# **ELECTRICAL CONNECTION**

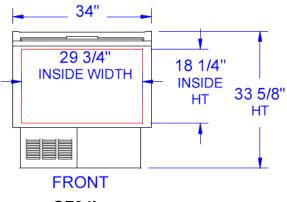
Units pre-wired at factory and include 8' long cord and plug set.



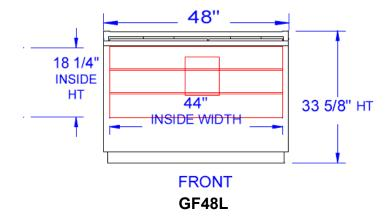
### **PLAN VIEWS**



## GF24L



GF34L



# **BEVERAGE-AIR® CORPORATION**