KM-101BA

Item #

SELF-CONTAINED CUBER WITH BUILT-IN STORAGE BIN

KM-101BAH 10/10 Item # 13209

CUBER DIMENSIONS

KM-101BAH $23^{3/4} \times 24 \times 39^*$



KM-101BAH

Air-Cooled Shown

- Up to 115 lbs. of ice production per 24 hours
- Up to 53 lbs. of built-in storage capacity
- Individual crescent cube
- Durable stainless steel exterior
- CycleSaver® Design CycleSaver



- Front in, front out airflow
- Stainless steel evaporator
- Slide in door
- Removable air filter
- Power switch accessible without panel removal
- Built-in installation possible
- Drain pump accessory HS-0190
- Complies with California Energy Commission (CEC)
- R-134a Refrigerant
- * The KM-101BAH is ENERGY STAR qualified.







© HOSHIZAKI AMERICA, INC.

Valid in United States, Canada, Puerto Rico, & U.S. Territories. Contact factory for warranty in other countries.

FAX 1-800-345-1325

Three Year - Parts & Labor on entire machine.

Five Year - Parts & Labor on: Evaporator.

TFI 1-800-438-6087

Five Year - Parts on: Compressor, air-cooled condenser coil. One Year - HS-0248 Drain Pump Assembly - Parts & Labor.



KM-101BAH SELF-CONTAINED CUBER WITH BUILT-IN STORAGE BIN

DIMENSIONS WxDxH

KM-101BAH 23^{3/4} × 24 × 39* *with 6" legs

Air-cooled

AIR-COOLED

Water Temp° F.		50°	70°	90°
Air Temp° F.	70°	115	107	97
	80°	109	97	87
	90°	107	88	78

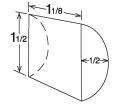
UTILITY CONSUMPTION

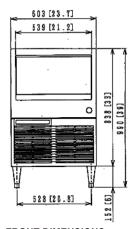
Model Number	Ice Production Per Cycle Lbs. Cubes		KWH per 100 LBS.	Potable Water Gal. per 100 lbs.	Condenser Water Gal. per 100 lbs.
KM-101BAH	2.31	110	9.4	23.0	N/A

SPECIFICATIONS

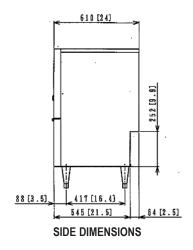
Model Number	Condenser	Amperage	Min. Circuit Ampacity	Shipping Weight
KM-101BAH	Air-Cooled	5.2	15A	136 lbs.

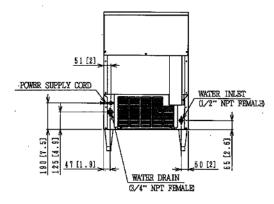
KM CUBE DIMENSIONS





FRONT DIMENSIONS





BACK DIMENSIONS

ELECTRICAL & PLUMBING/KM-101BAH

- 115V/60/1
- 15 amp Max Fuse/HACR Breaker Size
- 3/8" OD copper or equivalent independent potable water supply
- 3/4" independent drain connection
- 1/2" FPT Water Inlet









OPERATING LIMITS

 Ambient Temp Range 45 - 100°F Water Temp Range 45 - 90°F 10 - 113psig • Water Pressure 104 - 127V Voltage Range

