

4184 E. Conant St. Long Beach, CA 90808 Tel. 310-900-1000 Fax. 310-900-1077 www.turboairinc.com

Project :		
Model #:		
Item #:	Qty:	
Available W/H :		
Approval :		

Half Solid Door Freezer

Reach-In Top Mount Premiere Pro Series

Model: PRO-77-6F

___ FEATURES & BENEFITS =__

■ Digital temperature control system

Provides precise and constant temperature. This level of precision allows food products to remain fresh over an extended period of time.

High-tech monitor

The unit will beep if the door has been opened for more than 30 seconds. The monitor digitally displays the present temperature and current status of the freezer. You can easily change the temperature by adjusting the digital temperature controller.

All stainless steel cabinet construction

The Turbo Air Premiere Pro model boasts all stainless steel interior and exterior (galvanized steel top, bottom and back). Stainless steel is one of the most hygienic materials, which is rustproof, stain-resistant, easy to clean and maintain. The Premiere Pro model can add a touch of style to the most refined setting.

Sturdy, clean stainless steel shelving

Shelves are the most important part of cleanliness as they come in direct contact with food. After a while, PVC coated wire shelves may peel, rust and lead to unsanitary conditions. Only the Turbo Air Premiere Pro series uniquely provides stainless steel shelving.

Hot gas condensate system

Through Turbo Air's creative innovation, the condensate system surfaces have been specially treated to resist corrosion. This not only increases efficiency without the risk of refrigerant leakage from corrosion, but thoroughly prevents the overflow of condensate water.

Cold air distribution system

Provides uniformly maintained temperature within the food zone.

LED interior lighting system

Brighter and longer lasting LED lights provide attractive, enhanced illumination compared to fluorescents. It saves energy by producing less heat, while maximizing the visibility.

Door pressure release device

Pressure relief doors are designed to eliminates vacuum pressure and allows easy, instant door opening.

Efficient refrigeration system

Premiere Pro's solid door freezers are designed with oversized and balanced (CFC Free R-404A) refrigeration systems. These include efficient evaporators and condensers for faster freezing and greater efficiency.

Automatic evaporator fan motor delays

When the door is opened the evaporator fan will stop, preventing the circulation of hot and moist air from escaping into the refrigerator. This increases energy efficiency and lengthens the life of the compressor.

High-density polyurethane insulation

The entire cabinet structure and solid doors are foamed-in-place using high density, CFC free polyurethane insulation.





Freezer holds -10°F ~ 0°F for the best in frozen food preservation











	Intertex ***						
Model	Swing Door	CU./FT.	#of Shelves	НР	AMPS	Crated Weight (lbs.)	L x D*x H † (inches)
PRO-77-6F	6	76	9	11/2	10.4	796	773/4 x 337/8 x 78

(unit: inch)

Half Solid Door Freezer

Model: PRO-77-6F

ELECTRICAL DATA					
Voltage	115/208~230/60/1‡				
Plug Type	○ NEMA L14-20‡				
Full Load Amperes	10.4				
Compressor HP	1-1/2				
Feed Wires with Ground	4				
Cord Length (ft.)	9				
Refrigerant	R-404A				
DIMENSIONAL DATA					
# of Doors	6				
# of Racks Accepted	3				
Net Capacity (cu. ft.)	76				
Ext. Length Overall (in.)	773/4 (1976mm)				
Ext. Depth Overall (in.)*	337/8 (860mm)				
Ext. Height Overall (in.) †	78 (1981mm)				
Int. Length Overall (in.)	737/8 (1876mm)				
Int. Depth Overall (in.)	29 _{1/2} (750mm)				
Int. Height Overall (in.)	58 _{3/4} (1493mm)				
Net Weight (lbs.)	728				
Gross Weight (lbs.)	796				
# of Shelves	9				
Shelf Size (L x D) (in.)	23 x 251/4 - 2ea, 251/3 x 251/4 - 1ea				

Design and specifications subject to change without notice.

Actual shipping weight may differ due to extra packing materials for product protection.

- * Depth does not include 1-1/8" for door handles. † Height does not include 5" for caster height.
- ‡ PRO-77-6F requires 115/208-230/60Hz, single phase, 3 pole, 4 wire circuit. (NEMA L14-20)

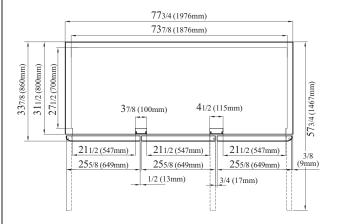
3 Year Parts and Labor Warranty WARRANTY : **Additional 2 Year Warranty on Compressor**

- Door locks standard
- Self-contained system
- Standard 4" dia. swivel casters with locks on the front set
- Easy replaceable one piece magnetic door gaskets
- Solid and sturdy grille design
- High-density polyurethane insulation

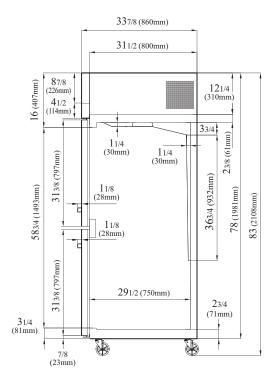
■ OPTIONAL ACCESSORIES:

- □ 5" diameter swivel casters
- ☐ 6" height stainless steel legs
- ☐ Additional stainless steel shelves
- □ Additional PE coated wire shelves
- ☐ Half door bun tray racks. Each holds up to seven 18"L x 26"D sheet pans (sold separately)

PLAN VIEW



PLAN VIEW



SIDE VIEW

Ver.201509



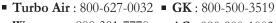












■ Warranty: 800-381-7770 ■ AC: 888-900-1002









